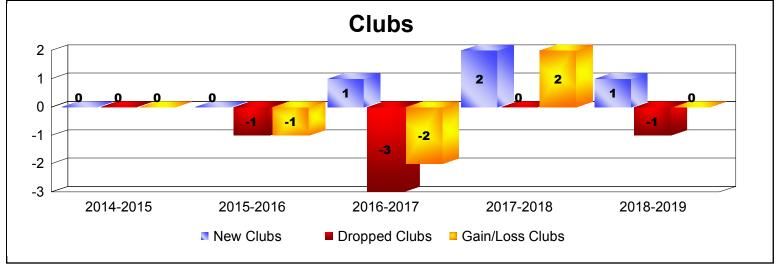
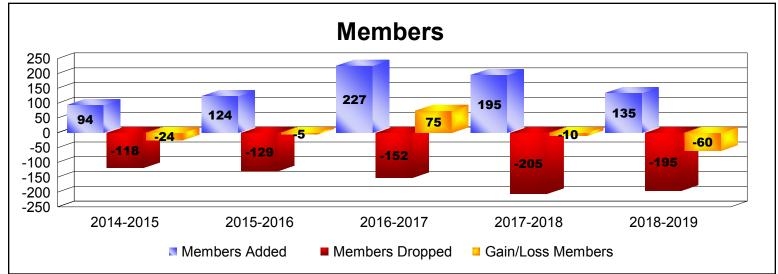
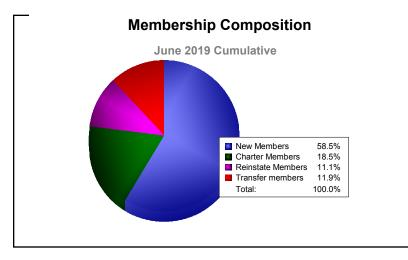
District LA 1

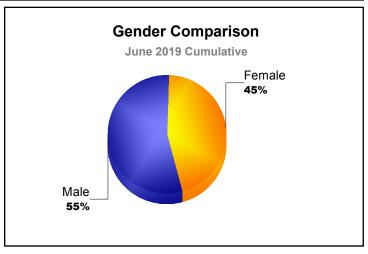
As of June 2019 Cumulative

Year	New Clubs	Dropped Clubs	Gain/ Loss Clubs	New Members	Charter Members	Reinstate Members	Transfer Members	Total Member Added	Total Members Dropped	Gain/ Loss Members
2014-2015	0	0	0	75	1	17	1	94	-118	-24
2015-2016	0	-1	-1	103	0	19	2	124	-129	-5
2016-2017	1	-3	-2	185	30	5	7	227	-152	75
2017-2018	2	0	2	99	47	47	2	195	-205	-10
2018-2019	1	-1	0	79	25	15	16	135	-195	-60
Average	1	-1	0	108	21	21	6	155	-160	-5









MBR0065 Page 1 of 1 10/3/2019 3:11:46PM